

Home | SAM Data | About | Resources | Sign Up

Administrative Login

The Student Achievement Measure is supported by six sponsoring associations, working together to provide a more comprehensive and accurate picture of student progress and completion as students move across institutions and state boundaries.

University of Illinois at Chicago

Located in the heart of one of the world's great cities, the University of Illinois at Chicago is a vital part of the educational, technological and cultural fabric of the region. As one of the top 200 research-funded institutions in the world, UIC faculty discover the things that others teach. Choose from 15 academic colleges including the UIC College of Medicine, the largest in the nation, which educates one in six Illinois physicians. With over 1,600 instructional faculty members, students can experience a personal learning experience. Our 19,448 undergrads and 11,091 graduate and professional students make up one of the most diverse student bodies in the United States. Our welcoming environment provides students the experience of multiple voices, races, cultures, beliefs, identities, orientations and points of view. Whether living in residence halls, near campus or commuting, you'll find there's always something interesting going on, from social events, clubs, sororities and fraternities, to two state-of-the-art fitness centers, and more-not to mention everything Chicago has to offer just minutes away. And at UIC, we take our sports seriously. The UIC Flames compete in 18 NCAA Division 1 sports and have won a total of 38 conference championships. There's a wide range of intramural teams and sports clubs for students to join. UIC is proud to join the SAM Project.



Website: <u>www.uic.edu/index.html/</u>

Email: <u>uicadmit@uic.edu</u>

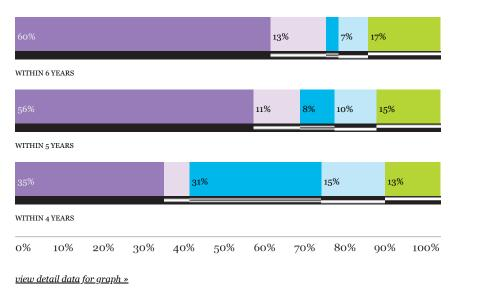
BACHELOR'S MODEL

First-Time Full-Time

First-Time Full-Time Students Starting Fall 2013

Number of students: 3,074

roll over each bar for detail data



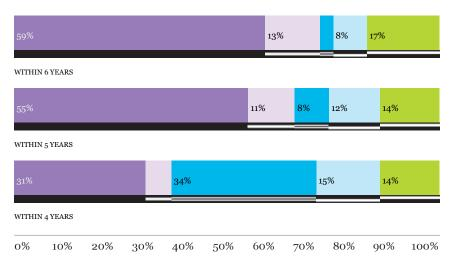


3/20/2020

Pell Grant Recipients Starting Fall 2013

Number of students: 1,714

roll over each bar for detail data





<u>view detail data for graph »</u>

Students of Color Starting Fall 2013

Number of students: 1,142

roll over each bar for detail data

53%	129	%	9%	22%
WITHIN 6 YEARS				
48%	9%	11%	13%	19%

WITHIN 5 YEARS

26%		34	34%			16%	16%		18%	
WITHIN	4 YEARS									
0%	10%	20%	30%	40%	50%	60%	70%	80%	90%	100%

Graduated: Reporting institution
Transferred & Graduated: Other Institution
Enrolled: Reporting institution
Transferred & Enrolled: Other Institution
Current Status Unknown

<u>view detail data for graph »</u>

Full-Time Transfer

WITHIN 6 YEARS

Full-Time Transfer Students Starting Fall 2013

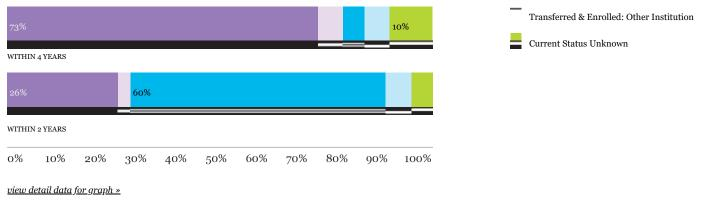
Number of students: 1,468

roll over each bar for detail data

7.	7%	9%		10%
			-	



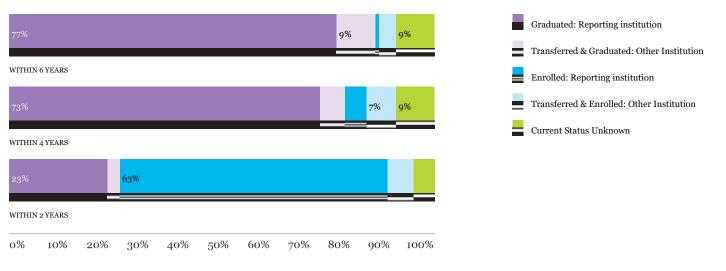
Student Achievement Measure



Pell Grant Recipients Starting Fall 2013

Number of students: 761

roll over each bar for detail data

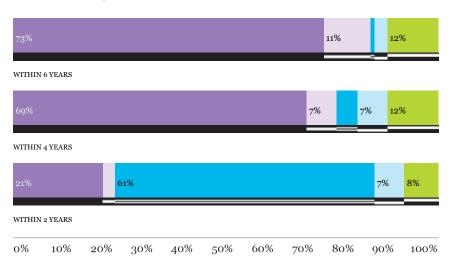


<u>view detail data for graph »</u>

Students of Color Starting Fall 2013

Number of students: 416

roll over each bar for detail data





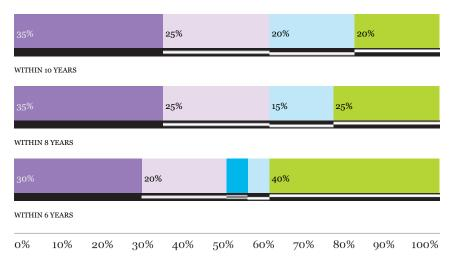
<u>view detail data for graph »</u>

First-Time Part-Time Students Starting Fall 2009

Number of students: 22

First-Time Part-Time

roll over each bar for detail data



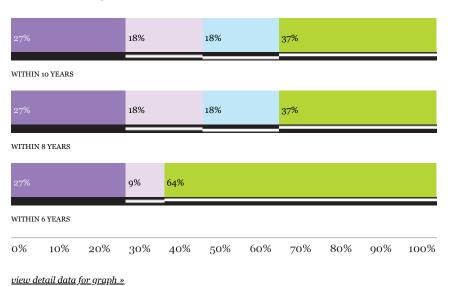


<u>view detail data for graph »</u>

Pell Grant Recipients Starting Fall 2009

Number of students: 12

roll over each bar for detail data



28%



Part-Time Transfer

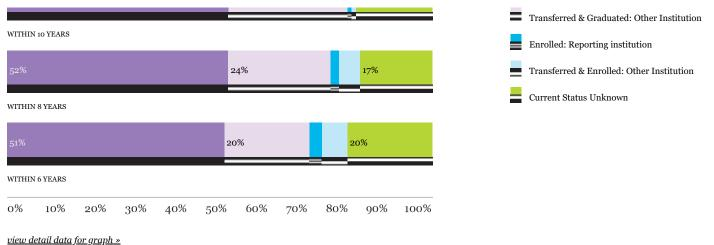
Part-Time Transfer Students Starting Fall 2009

Number of students: 108

roll over each bar for detail data

18%

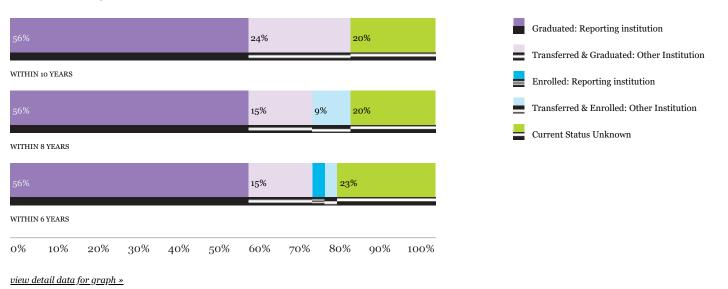
Student Achievement Measure



Pell Grant Recipients Starting Fall 2009

Number of students: 37

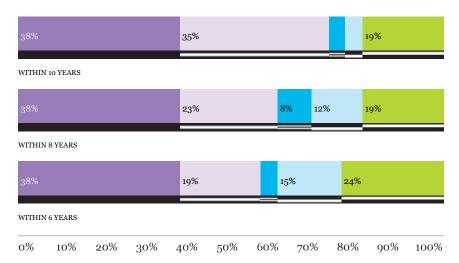
roll over each bar for detail data



Students of Color Starting Fall 2009

Number of students: 28

roll over each bar for detail data





<u>view detail data for graph »</u>

 \odot 2013 Student Achievement Measure (SAM). All rights reserved.

info@studentachievementmeasure.org